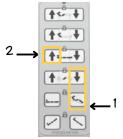


Handset-HB 400

Before selecting the mode, the lying surface must be moved horizontally

Applies for the beds Regia, Regia Partner, Lenus, Libra, Libra Partner, Elvido and Venta

Lowest position



Saving the position

- Move the bed to the desired lowest position
- Press the button combination (1) three times in succession at the same time
- Press the button (2) immediately afterwards
- · The new position is confirmed by a short acoustic signal

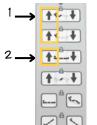


Resetting to factory settings

- Press the button combination (1) three times in succession at the same time
- Press the button (2) immediately afterwards
- The factory setting is confirmed by a short acoustic signal



Stopover



Saving the position

- Move the bed to the desired intermediate position
- Press the button combination (1) three times in succession at the same time
- Press the button (2) immediately afterwards
- The new position is confirmed by a short acoustic signal

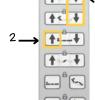


1 Resetting to factory settings

- Press the button combination (1) three times in succession at the same time
- 2 Immediately afterwards, press the button (2) for 5 seconds until the acoustic signal stops

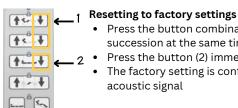


Highest position



Saving the position

- Move the bed to the desired highest position
- Press the button combination (1) three times in succession at the same time
- Press the button (2) immediately afterwards
- The new position is confirmed by a short acoustic signal



- Press the button combination (1) three times in succession at the same time
- Press the button (2) immediately afterwards
- The factory setting is confirmed by a short acoustic signal

